DATA POWER TECHNOLOGY LIMITED

Product Specifications

File No: E-SPE-0310-01

Ver: 1.0 Page: 1/10 Date: 2018-8-15

Product Specifications

Type: Polymer Li-ion Rechargeable Battery

Model: <u>DTP 6060100</u>

Specification: 3.70V/5000mAh

Prepared By/Date	Checked By/Date	Approved By/Date
Echo Wang 2018/8/15	Boby Zuo 2018/8/15	Boby Zuo 2018/8/15

Customer	confirmation:	

Sign/Date:

Tel: +86-755 23460581 Fax: +86-755 23460503



Product Specifications

File.No:E-SPE-0310-01

Ver:1.0 Page: 2/10

Date: 2018-8-15

Revise the history

Revision Num	Date	Revise the items	
1.0	2018-8-15	First Publish	

DATA POWER TECHNOLOGY LIMITED

File.No:E-SPE-0310-01

Ver:1.0 Page: 3/10

Date: 2018-8-15

Product Specifications

2.1 2.2 Ba 3.1 3.2 3.3 3.4 3.5 3.6 3.7 3.8 3.9 3.1 3.1 3.1 5.6 6.2 6.3 6.4 6.5 6.6 6.7 7.2 7.3 7.4 7.5 8.8 8.8 8.8 8.8 8.8 8.8 8.8 8.8 8.8 8	Model	4 4 4 4 4 4 4 4 5 5
2.22 Ba 3.13 3.23 3.33 3.44 3.55 3.66 3.77 3.88 3.93 3.11 3.11 3.11 6.22 6.33 6.44 6.55 6.66 6.77 5.88 7.17 7.22 7.33 7.44 7.55 8.63 8.63 8.64 8.64 8.64 8.64 8.64 8.64 8.64 8.64	Model sic Product Characteristics Rated Capacity Minimum Capacity Nominal Voltage Charge Limited Voltage Discharge Cut-off Voltage End-of-charge Current Standard Charge Standard Discharge Maximum Continuous Charge Current 0 Maximum Continuous Discharge Current 1 Operating And Storage Temperature Range 2 Operating And Storage Humidity Range 3 Weight ternal Dimension ttside Appearance sic Electrical Characteristics Open Circuit Voltage	4 4 4
Baa 3.1.1 3.2.2 3.3.3 3.4.4 3.5.5 3.6.6 3.7 3.8 3.9 3.1.1 3.1.1 5.2.2 5.3.2 5.6.6 6.7 5.2.2 5.7 5.2 5.2 5.2 5.2 5.2 5.2 5.2 5.2 5.2 5.2	sic Product Characteristics Rated Capacity Minimum Capacity. Nominal Voltage Charge Limited Voltage. Discharge Cut-off Voltage. End-of-charge Current. Standard Charge. Standard Discharge Maximum Continuous Charge Current 0 Maximum Continuous Discharge Current. 1 Operating And Storage Temperature Range 2 Operating And Storage Humidity Range. 3 Weight. ternal Dimension. ttside Appearance. sic Electrical Characteristics. Open Circuit Voltage.	4 4 4
3.1 3.2 3.3 3.4 3.5 3.6 3.7 3.1 3.1 3.1 3.1 6.2 6.3 6.4 6.5 6.6 6.7 7.2 7.3 7.4 7.5 Re 8.1 8.2 8.3 8.4	Rated Capacity Minimum Capacity. Nominal Voltage Charge Limited Voltage. Discharge Cut-off Voltage. End-of-charge Current. Standard Charge. Standard Discharge Maximum Continuous Charge Current 0 Maximum Continuous Discharge Current. 1 Operating And Storage Temperature Range 2 Operating And Storage Humidity Range. 3 Weight. ternal Dimension. ttside Appearance. sic Electrical Characteristics. Open Circuit Voltage.	4 4 4
3.2 3.3 3.4 3.5 3.6 3.7 3.1 3.1 3.1 3.1 6.2 6.3 6.4 6.5 6.6 6.7 7.2 7.3 7.4 7.5 Re 8.1 8.2 8.3 8.4	Minimum Capacity. Nominal Voltage Charge Limited Voltage. Discharge Cut-off Voltage. End-of-charge Current. Standard Charge. Standard Discharge Maximum Continuous Charge Current. 0 Maximum Continuous Discharge Current. 1 Operating And Storage Temperature Range 2 Operating And Storage Humidity Range. 3 Weight. ternal Dimension. teside Appearance. sic Electrical Characteristics. Open Circuit Voltage.	4 4 4
3.3 3.4 3.5 3.6 3.7 3.8 3.1 3.1 3.1 3.1 5.2 6.2 6.3 6.4 6.5 7.1 7.2 7.3 7.4 7.5 Re 8.1 8.2 8.3 8.4	Nominal Voltage Charge Limited Voltage. Discharge Cut-off Voltage. End-of-charge Current. Standard Charge. Standard Discharge Maximum Continuous Charge Current O Maximum Continuous Discharge Current. 1 Operating And Storage Temperature Range 2 Operating And Storage Humidity Range. 3 Weight. tternal Dimension. ttside Appearance. sic Electrical Characteristics. Open Circuit Voltage.	4 4 4
3.44 3.53 3.6 3.7 3.8 3.9 3.1 3.1 3.1 5.1 6.2 6.3 6.4 6.5 6.6 6.7 7.1 7.2 7.3 7.4 7.5 8.2 8.3 8.4	Charge Limited Voltage Discharge Cut-off Voltage End-of-charge Current Standard Charge Standard Discharge Maximum Continuous Charge Current O Maximum Continuous Discharge Current 1 Operating And Storage Temperature Range 2 Operating And Storage Humidity Range 3 Weight ternal Dimension ttside Appearance sic Electrical Characteristics Open Circuit Voltage	4 4 4
3.53 3.63 3.73 3.83 3.93 3.11 3.11 3.11 5.20 6.30 6.40 6.55 6.60 6.77 5.80 7.11 7.22 7.33 7.44 7.55 Ref. 8.12 8.22 8.33 8.44	Discharge Cut-off Voltage. End-of-charge Current. Standard Charge. Standard Discharge Maximum Continuous Charge Current. 0 Maximum Continuous Discharge Current. 1 Operating And Storage Temperature Range 2 Operating And Storage Humidity Range. 3 Weight. ternal Dimension. utside Appearance. sic Electrical Characteristics. Open Circuit Voltage.	4 4 4
3.6 3.7 3.8 3.9 3.1 3.1 3.1 5.2 6.3 6.4 6.5 6.6 6.7 7.3 7.4 7.5 8.2 8.3 8.4	End-of-charge Current. Standard Charge. Standard Discharge Maximum Continuous Charge Current. 0 Maximum Continuous Discharge Current. 1 Operating And Storage Temperature Range 2 Operating And Storage Humidity Range. 3 Weight. ternal Dimension. ttside Appearance. sic Electrical Characteristics. Open Circuit Voltage.	4 4 4
3.7 3.8 3.9 3.1 3.1 3.1 3.1 5.1 6.2 6.3 6.4 6.5 6.6 6.7 7.3 7.4 7.5 8.2 8.3 8.4	Standard Charge Standard Discharge Maximum Continuous Charge Current 0 Maximum Continuous Discharge Current 1 Operating And Storage Temperature Range 2 Operating And Storage Humidity Range 3 Weight ternal Dimension tside Appearance sic Electrical Characteristics Open Circuit Voltage	4 4
3.8 3.9 3.1 3.1 3.1 3.1 5.2 6.3 6.4 6.5 6.6 6.5 7.1 7.2 7.3 7.4 7.5 Re 8.1 8.2 8.3 8.4	Standard Discharge Maximum Continuous Charge Current 0 Maximum Continuous Discharge Current 1 Operating And Storage Temperature Range 2 Operating And Storage Humidity Range 3 Weight ternal Dimension ttside Appearance sic Electrical Characteristics Open Circuit Voltage.	4 4 4
3.93.113.113.113.115.224.00 Baa 6.116.226.336.446.556.6677.1377.447.55 Ree 8.118.228.338.44	Maximum Continuous Charge Current 0 Maximum Continuous Discharge Current 1 Operating And Storage Temperature Range 2 Operating And Storage Humidity Range 3 Weight ternal Dimension ttside Appearance sic Electrical Characteristics Open Circuit Voltage.	4 4 4
3.13 3.13 3.11 Exx Out Ba 6.11 6.22 6.33 6.44 6.55 6.66 6.77 7.22 7.33 7.44 7.55 Re 8.11 8.22 8.33 8.44	0 Maximum Continuous Discharge Current	4 4
3.13 3.13 3.11 Ex Ou Ba 6.11 6.22 6.33 6.44 6.55 6.66 6.77 Sa 7.11 7.22 7.33 7.44 7.55 Re 8.12 8.22 8.33 8.44	1 Operating And Storage Temperature Range 2 Operating And Storage Humidity Range 3 Weight	4 4 4
3.11 3.11 Ex Ou Ba 6.11 6.22 6.33 6.44 6.55 6.66 7.11 7.22 7.33 7.44 7.55 Re 8.11 8.22 8.33 8.44	2 Operating And Storage Humidity Range	4 4 4
3.11 Exx Out Ba 6.11 6.22 6.33 6.44 6.55 6.66 6.77 Sa 7.11 7.22 7.33 7.44 7.55 Re 8.11 8.22 8.33 8.44	3 Weight	4
Exx Out Ba 6.1 6.2 6.3 6.4 6.5 6.6 6.7 7.2 7.3 7.4 7.5 Re 8.1 8.2 8.3 8.4	ternal Dimension	4
Ou Ba 6.1 6.2 6.3 6.4 6.5 6.6 6.7 Sa 7.1 7.2 7.3 7.4 7.5 Re 8.1 8.2 8.3	sic Electrical Characteristics	•
Ba 6.1 6.2 6.3 6.4 6.5 6.6 6.7 Sa 7.1 7.2 7.3 7.4 7.5 Re 8.1 8.2 8.3	sic Electrical Characteristics	
6.1 6.2 6.3 6.4 6.5 6.6 6.7 Sa 7.1 7.2 7.3 7.4 7.5 Re 8.1 8.2 8.3	Open Circuit Voltage	3
6.2 6.3 6.4 6.5 6.6 6.7 Sa 7.1 7.2 7.3 7.4 7.5 Re 8.1 8.2 8.3		5
6.3 6.4 6.5 6.6 6.7 Sa 7.1 7.2 7.3 7.4 7.5 Re 8.1 8.2 8.3 8.4	Internal Increase	5
6.4 6.5 6.6 6.7 Sa 7.1 7.2 7.3 7.4 7.5 Re 8.1 8.2 8.3 8.4		5
6.5 6.6 6.7 Sa 7.1 7.2 7.3 7.4 7.5 Re 8.1 8.2 8.3	Rated Capacity (0.2C ₅ A)	5
6.6 6.7 Sa 7.1 7.2 7.3 7.4 7.5 Re 8.1 8.2 8.3	1C ₅ A Capacity	5
6.7 Sa 7.1 7.2 7.3 7.4 7.5 Re 8.1 8.2 8.3	Temperature Characteristics	5
Sa 7.1 7.2 7.3 7.4 7.5 Re 8.1 8.2 8.3	Storage Characteristics	5
7.1 7.2 7.3 7.4 7.5 Re 8.1 8.2 8.3	Cycle Life (20℃)	5
7.2 7.3 7.4 7.5 Re 8.1 8.2 8.3	fety Characteristics	5
7.3 7.4 7.5 Re 8.1 8.2 8.3	Overcharge Characteristics	5
7.4 7.5 Re 8.1 8.2 8.3 8.4	Over-discharge Characteristics	6
7.5 Re 8.1 8.2 8.3 8.4		6
7.5 Re 8.1 8.2 8.3 8.4		6
8.1 8.2 8.3 8.4		6
8.1 8.2 8.3 8.4	liability Characteristics	6
8.2 8.3 8.4		6
8.3 8.4	"	6
8.4		7
		7
1 13	sembling Request	7
9.1	~ ·	7
9.2	1/15t V1 1 a1 a111(tV1	7
9.3	Parts list	7
9.3 9.4	- 	8
	Application Circuit	9
9.5	Application Circuit	-
	Application Circuit	9
Sta	Application Circuit	9

DATA POWER TECHNOLOGY LIMITED

File.No:E-SPE-0310-01

Ver:1.0 Page: 4/10

Date: 2018-8-15

Product Specifications

1. Scope

This specification shall be applied to the batteries from Data Power Technology Limited.

2. Product Type and Product Model

2.1 Type: Polymer Li-ion Recharged Battery

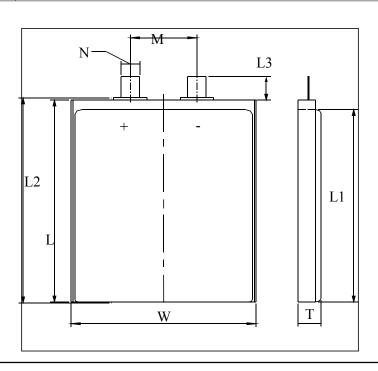
2.2 Model: DTP6060100

3. Product Basic Characteristics

No	Item	Characteristics	
3.1	Rated Capacity	5000mAh	
3.2	Minimum Capacity	5000mAh	
3.3	Nominal Voltage	3.70V	
3.4	Charge Limited Voltage	4.20V	
3.5	Discharge Cut-off Voltage	2.40V	
3.6	End-of-charge Current	0.01C	
3.7	Standard Charge	Charge with 0.2C(1000mA) up to Limited Voltage, Charge with	
3.7	Standard Charge	limited Voltage up to end-of-charge current.	
3.8	Standard Discharge	Using 0.2C(1000mA) constant current discharge to the Discharge	
3.0	Standard Discharge	Cut-off Voltage.	
3.9	Maximum Continuous Charge Current	1.0C (5000mA)	
3.10	Maximum Continuous Discharge Current	1.0C (5000mA)	
	Operating Temperature Range	Charge $0 \sim 45^{\circ}$ C	
3.11	Operating reinperature Range	Discharge −20 ~ 60°C	
	Storage Temperature Range	-20 ~ 60 ℃	
3.12	Operating And Storage Humidity Range	65±20% RH	
3.13	Weight Less than 110 g		

4. Cell Dimension

Item	Dimension (mm)
Т	Max 6.00
W	Max 60.0
L	Max 100.0
L1	Max 96.5
L2	Max 100.5
L3	8.0±1.0
М	30.0±2.0
N	3.0±0.1





File.No: E-SPE-0310-01

Ver:1.0 Page: 5/10

Date: 2018-8-15

Product Specifications

5.Appearance

It shall be free from any defects such as remarkable scratches, breaks, cracks, discoloration, leakage, or deformation

6. Basic Electrical Characteristics

No.	Items	Criteria	Test Method		
6.1	Open Circuit Voltage	3.75V~3.95V	Measure with voltmeter.		
6.2	Cell Impedance	<60mΩ	Measure cells using an alternate current impedance meter at 1kHz.		
6.3	Rated Capacity (0.2C ₅ A)	≥5000mAh	Discharged after the standard charged cells rest 10min at 23±2°C, Test can be discontinued when more than Rated capacity. Three cycles are permitted		
6.4	1C ₅ A.discharge capacity	≥5000×90%	Discharged after the standard charged cells rest 10min at $23\pm2^{\circ}$ C , Test can be discontinued when more than 90%*rated capacity. Three cycles are permitted.		
6.5	Temperature Characteristics	 Appearance: No deformation ruptures nor leakage. Discharge Capacity: 55°C:≥85%×initial capacity; -10°C:≥70%×initial capacity 	Measured the 0.2C5A capacity at $23\pm2^{\circ}$ C as the initial capacity. Stored the rechargeable batteries for 16-20hrs at $-10\pm2^{\circ}$ C; 2h for $55\pm2^{\circ}$ C, and then 0.2C5A discharged at this temperature, Checked the batteries' appearance after rest for 2 hrs at room temperature.		
6.6	Storage Characteristics	Retention Capacity: ≥85% ×initial capacity	Measured the $0.2C_5A$ capacity at $(20\pm5)^{\circ}C$ as the initial capacity. Stored the recharged cells for 28 days at $20\pm5^{\circ}C$ and then rest for 2 hrs at room temperature, $0.2C_5A$ discharged after checked the cells' appearance.		
6.7	Cycle Life Capacity≥initial capacity× (20°C) 80%		0.5C discharged after 0.5C₅A full charges at 20± 5°C.Carry out 300 cycles		

Remark 1 Standard charge: 0.2C₅A charge up to charge limited voltage at (20±5)°C. Charge with limited voltage up to end of current. It is the same to the next content

7. Safety Characteristics

N	0.	Items	Criteria	Test Method
7	1	_	Appearance: No rupture, fire,	When the battery is fully charged, go on loading for 8h with a twice rating voltage, 2.0C 5 A out put current, it starts the over charge protection function.



File.No: E-SPE-0310-01

Date: 2018-8-15

Ver:1.0 Page: 6/10

Product Specifications

7.2	Over-discharge Appearance: No rupture,		The battery is discharged at 0.2C 5 A in the constant current till it reaches over discharge protection voltage at (20±5) °C, connected
7.2	Characteristics fire, smoke, nor leakage.		with a 30Ω lead and discharged for 24h
	Chant aircuit	OCV ≥3.6V;	As the battery has completed charging, short circuit the positive and negative contacts with 0.1Ω resistor for 1h for appearance
7.3	Short-circuit Characteristics	Appearance: No rupture, fire, smoke, nor leakage.	check, then disconnect the resistor between the contacts, the battery shall be charged at 1.0C5A mA in the constant current for
7.4		Appearance:.No explode.No fire.	The battery is to be heated in a gravity convection or circulating air oven after standard charged at 23±2 °C, The temperature of the oven is to be raised at a rate of 5±2 °C/min. The oven is to remain for 30 minutes at 130±2 °C before the test is discontinued.
7.5	Heavy Collision	Appearance:.No explode.No fire.	Putting the battery on the platform, using 10KG heavy hammer free drop from 1M height onto the fixed battery.

Remark 2 All safety characteristics are carried out by specialized personnel familiar with Li-ion knowledge or under instruction of our technical personnel after detailed consultation.

8.Reliability Characteristics

No.	Items	Criteria	Test Method		
8.1	Static Humidity and Temperature Characteristics	Retention Capacity: ≥60%× initial capacity Appearance: No leakage, damage,smoke,ruputer.	Measured the 1C5A capacity at 23 ± 2 °C as the initial capacity. Stored the rechargeable batteries for 2 days at 40 ± 2 °C and 90%-95%RH, then rest for 2 hrs at room temperature. 0.2C5A discharged after checked the batteries appearance. Measured recoverable 1C5A discharge capacity with 3 cycles		
8.2	Vibration Characteristics	OCV ≥3.6V; Appearance: No fire, leakage, explode, rupture	After fully charging, fixing the battery onto the vibration platform. with amplitude 0.38mm circularly scanning vibrating in the frequency of 10HZ-55HZ from three directions X 、Y 、Z for 30min respectively in its scanning frequency velocity 10CT/min.		



File.No:E-SPE-0310-01

Ver:1.0 Page: 7/10

Date: 2018-8-15

Product Specifications

8.3	Bump Characteristics	OCV ≥3.6V; Appearance: No fire, leakage, explode, rupture	After vibration testing, use a clip or directly fix the battery on to the platform in the direction of X , Y , Z vertical complementary axis, then adjust its acceleration and pulse duration as below to have a bump test. Pulse peak acceleration 100m/s2. Bumps per minute 40-80.Pulse duration 16ms. Bump times 1000±10.
8.4	Free Drop Characteristics		After bump testing, the battery shall be immediately dropped from the height of 1000mm (minimum height) onto a 18mm~20mm hard board on the cement floor. Free drop one time respectively from X、Y、Z positive and negative axis(six directions). After that, the battery is discharged at 1C5A to its final voltage.

9. Assembling Request

9.1 List of Parameter

Item	Symbol	Content	Criterion
	$V_{DET1} \\$	Over charge detection voltage	$4.280V \pm 0.025V$
Over charge Protection	$tV_{\text{DET1}} \\$	Over charge detection delay time	1200 ms
	V_{REL1}	Over charge release voltage	4.180 ± 0.025 V
	V_{DET2}	Over discharge detection voltage	$2.4V \pm 0.050V$
Over discharge protection	$tV_{\text{DET2}} \\$	Over discharge detection delay time	144ms
	V_{REL2}	Over discharge release voltage	$2.4V \pm 0.050V$
	V _{DET3}	Over current detection voltage	0.080 ± 0.015 V
Over current protection	I_{DP}	Over current detection current	4. 5∼7A
	tV _{DET3}	Detection delay time	9ms
		Release condition	Cut load
C1		Detection condition	Exterior short circuit
Short protection	T _{SHORT}	Detection delay time	≤320us
		Release condition	Cut short circuit
Interior resistance	R_{DS}	Main loop electrify resistance	$V_{c}=3.6V$; $R_{DS}\leqslant65$ m Ω

9.2 Parts list

NO.	Location	Part name	Specification	Pack type	Q'ty	Maker/Remark
1	U1	Battery protection IC	DW01+	S0T-23-6	1	Fortune
2	U2	Silicon MOSFET	8205A	TSSOP-8	1	MT
3	R1	Resistance	$470\Omega\pm5\%$	0603	1	YAGEO
4	R2	Resistance	2 K $\Omega \pm 5$ %	0603	1	YAGEO
5	C1	Capacitance	0.1μF	0603	1	TDK
6	PCB	Print circuit board		TS-3810-A0	1	



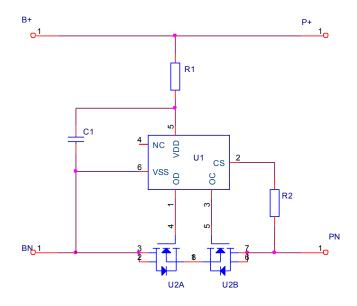
File.No:E-SPE-0310-01

Ver:1.0 Page: 8/10

Date: 2018-8-15

Product Specifications

9.3 Application Circuit



DATA POWER TECHNOLOGY LIMITED

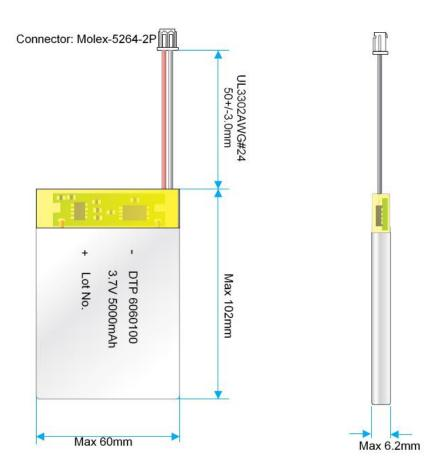
File.No: E-SPE-0310-01

Ver:1.0 Page: 9/10

Date: 2018-8-15

Product Specifications

9.4 External Dimension Drawing



10. Guarantee Period of Quality

Guarantee period of quality is 12 months after sold.

11. Matters needing attention

Strictly observes the following needing attention. Data Power will not be responsible for any accident occurred by handling outside of the precautions in this specification.

! Danger

- Strictly prohibits heat or throw cell into fire.
- Strictly prohibits throw and wet cell in liquid such as water, gasoline or drink etc.
- Strictly prohibits use leave cell close to fire or inside of a car where temperature may be above 60 °C. Also do not charge / discharge in such conditions.
- Strictly prohibits put batteries in your pockets or a bag together with metal objects such as necklaces. Hairpins, coins, or screws. Do not store or transportation batteries with such objects.
- Strictly prohibits short circuit the (+) and (-) terminals with other metals.
- Do not place Cell in a device with the (+) and (-) in the wrong way around.
- Strictly prohibits pierce Cell with a sharp object such as a needle.
- Strictly prohibits disassemble or modify the cell.

DATA POWER TECHNOLOGY LIMITED

File.No:E-SPE-0310-01

Ver:1.0

Page: 10/10 Date: 2018-8-15

Product Specifications

- Strictly prohibits welding a cell directly.
- Do not use a Cell with serious scar or deformation.
- Thoroughly read the user's manual before use, inaccurate handling of lithium ion rechargeable cell may cause leakage, heat, smoke, an explosion, or fire, capacity decreasing.

! Warning

- Strictly prohibits put cell into a microware oven, dryer, or high-pressure container.
- Strictly prohibits use cell with dry cells and other primary batteries, or new and old battery or batteries of a different package, type, or brand.
- Stop charging the Cell if charging is not completed within the specified time.
- Stop using the Cell if abnormal heat, odor, discoloration, deformation or abnormal condition is detected during use, charge, or storage.
- Keep away from fire immediately when leakage or foul odor is detected.
- If liquid leaks onto your skin or clothes, wash well with fresh water immediately.
- If liquid leaking from the Cell gets into your eyes, do not rub your eyes. Wash them well with clean edible oil and go to see a doctor immediately.

! Caution

- Before using the Cell, be sure to read the user's manual and cautions on handling thoroughly.
- Charging with specific charger according to product specification. Charge with CC/CV method. Strictly
 prohibits revered charging. Connect cell reverse will not charge the cell. At the same time, it will reduce the
 charge-discharge characteristics and safety characteristics, this will lead to product heat and leakage.
- Store batteries out of reach of children so that they are not accidentally swallowed.
- If younger children use the Cell, their guardians should explain the proper handling.
- Before using the Cell, be sure to read the user's manual and cautions on handling thoroughly.
- Batteries have life cycles. If the time that the Cell powers equipment becomes much shorter than usual, the Cell life is at an end. Replace the Cell with a new same one.
- When not using Cell for an extended period, remove it from the equipment and store in a place with low humidity and low temperature.
- While the Cell pack is charged, used and stored, keep it away from objects or materials with static electric charges
- If the terminals of the Cell become dirty, wipe with a dry clothe before using the Cell.
- Storage the cells in storage temperature range as the specifications, After full discharged, we suggest that charging to 3.9~4.0V with no using for a long time.
- Do not exceed these ranges of the following temperature ranges.

Charge temperature range : $0 \,^{\circ}\text{C}$ to $45 \,^{\circ}\text{C}$; Discharge temperature range : $-20 \,^{\circ}\text{C}$ to $60 \,^{\circ}\text{C}$.(When using equipment)

12. Statement

If our specifications material, product process or product control system has changed, the information will be transmitted to consumer by way of written with quality and reliability data.